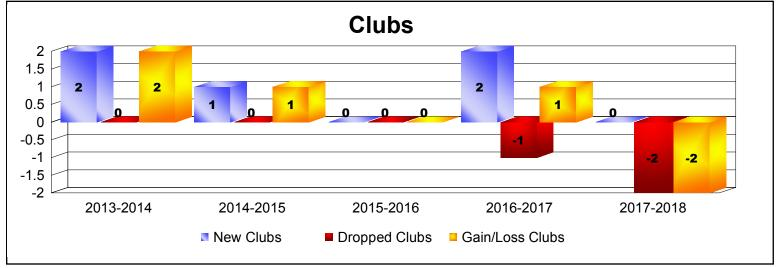
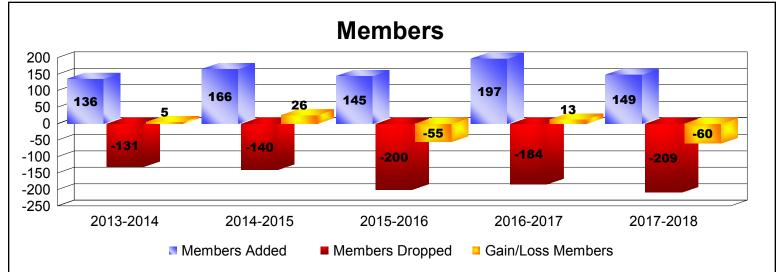
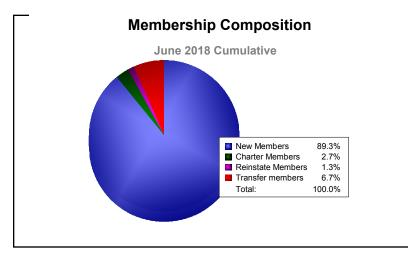
District 112 D

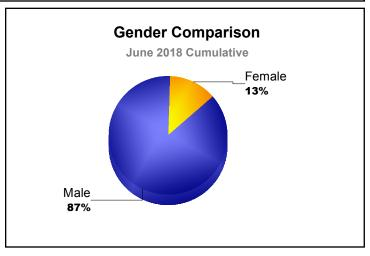
As of June 2018 Cumulative

Year	New Clubs	Dropped Clubs	Gain/ Loss Clubs	New Members	Charter Members	Reinstate Members	Transfer Members	Total Member Added	Total Members Dropped	Gain/ Loss Members
2013-2014	2	0	2	85	48	2	1	136	-131	5
2014-2015	1	0	1	125	23	3	15	166	-140	26
2015-2016	0	0	0	123	2	6	14	145	-200	-55
2016-2017	2	-1	1	131	48	9	9	197	-184	13
2017-2018	0	-2	-2	133	4	2	10	149	-209	-60
Average	1	-1	0	119	25	4	10	159	-173	-14









MBR0065 Page 1 of 1 8/27/2018 9:22:41AM